Yaroslavl Spring School of Scottish Dancing 2016 Ball

1 BE SEEING YOU J32 · 2RR

Sheila Gradon: Beyond The Black Stump and Fifteen Other SCD · Crib: MiniCribs · Diagram: Keith Rose's Diagrams

- 1-8 1s+2s dance R&L
- **9-16** 1s dance between 2s & cast back to place, 1s turn RH
- 17-24 2s repeat bars 9-16 round 1s
- **25-32** 1s+2s Adv+Ret (with 3 claps on bar 28). 1s+2s advance to meet next couple (1s making an arch)

BE SEEING YOU			Round the Room			2x32 J
12 12 RL		T R		2x T R	$ \begin{array}{c} 1 \ 2_{X} \\ \longleftrightarrow \\ & \underset{\times}{\times} \end{array} $	
Sheila Gradon, Beyond the Black Stump					2C/2C Progressive.	

2 ORPINGTON CALEDONIANS R32 · 3/4L

John Brenchley: RSCDS XLIX 2 · Crib: SCDDB Contributed Cribs & Diagrams · Diagram: Keith Rose's Diagrams

- 1-- 1c set | 1W followed by 1M cast off 1pl (2c up on 5-6) and cross | 1c+3c ½ turn LH on sidelines (1M+3M face out)
- **9--** 1c+3c L-Chain (1M face out)
- 17-- 1M followed by 1W cast up (3c down on 19-20) and cross ; 1c+2c RHA (1M+2W face out)
- 25-- Reels3 on the sides, 1c Lsh to 3c

3 12 COATES CRESCENT S32 · 4/4L

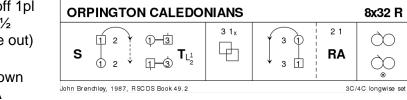
RSCDS: RSCDS XL 5 · Crib: Eric Ferguson's SCD Cribs · Diagram: Keith Rose's Diagrams

- 1- All 4 couples set, cross RH ; repeat
- 9- 1c & 4c dance NHJ to meet in centre, with person opposite dance NHJ out sides, and cast to own places ; 1c lead down to 4pl (2c+3c+4c up on 15-16))
- **17–** 3c+4c (middle couples) R&L
- 25- 2c+3c & 4c+1c RHA ; LHA

12 COATES CRESCENT 4x32 S					
1234	1 2 N 3 4	1	34	2341	
$\mathbf{S} \mathbf{X}_{\!\!R} \mathbf{S} \mathbf{X}_{\!\!R}$	$ \begin{array}{c} N \\ 1 \\ 2 \\ N \\ 3 \\ 4 \end{array} $	3,	RL	RA LA	

RSCDS, 1998, RSCDS Book 40.5

4C/4C longwise set.



4 SPEIRS BRUCE, THE POLE STAR J32 · 3/4L

Roy Goldring: The Scotia Suite of Scottish Country Dances · Crib: Eric Ferguson's SCD Cribs · Diagram: Keith Rose's Diagrams

- 1c cross RH | cast off 2 (2c+3c up); 1– 2c+1c set, cross RH and stay inside sidelines (2x, 3,1)
- 9– 2c+1c M-Chain up/down
- 3W+1M change places LH | 3M+1W 17– repeat RH ; 2c+1c+3c set | cross RH
- 25– All Circle6 and back.

SPEIRS BRUCE, THE POLE STAR 8x32 J 213 2x 1x 3x 231 3 1 3 17 2 Þ 6 $X_{\rm R}$ (2) S X_R X∟ \mathbf{X}_{R} S X_R 231 2 3 1 රා ග් 3C/4C longwise set Roy Goldring, 2002, Scotia Suite

5 R32 · 3/4L SHIFTIN' BOBBINS

Roy Clowes: A Guide to Scottish Country Dancing · Crib: Eric Ferguson's SCD Cribs · Diagram: Keith Rose's Diagrams

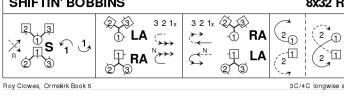
- 1-1c cross down RH (2c up) to 2plx in DTr position with corners | set as DTr ; cast up, meet and dance down to 2pl in middle
- 2M+1W+3M RHA, while{4} 9– 2W+1M+3W LHA ; 1c followed by 2c+3c dance down the middle
- SHIFTIN' BOBBINS 8x32 R Q) 3) Q 3 3 2 1) 3 2 1x 3 `**~~~** 🕁 RA 21 ው **LA** 2 Ð <u>____</u> ______ _____ -1 1 LA RA ଚ Í 3C/4C longwise set
- 17– 3c+2c+1c dance up the middle, 3c casting to 3pl, flowing into; 1W+2M+3M LHA, while{4} 1M+2W+3W RHA
- 1c dance to top, cast off one ; ½ Fig8 up round 2c. 25–

6 S32 · 3/4L MIDSUMMER COMMON

Tom & Lindsey Ibbotson: RSCDS XLIX 3 · Crib: SCDDB Contributed Cribs & Diagrams · Diagram: Keith Rose's Diagrams

- 1c set | ¹/₂ turn RH ; lead down, cross 1-below 3c (2c up on [5-6] and cast to 2pl (2,1,3)
- 9---1c set adv to into BtoB facing 1cr while 1cr set | turn 1cnr BH into lines across : 1c set adv to into BtoB facing 2cr while 2cr set | turn 2cnr BH
- 17--1W+3c & 1M+2c circle3, at end 1c swivels R to face P ; 1c set | 1c Petronella turn (to 2,1,3)
- 1c+2c poussette 25--

MIDSUMMER COMMON	8x32 S		
S \mathbf{T}_{P1}	2 (1) (3) 2 (1) 3 S	$\mathbf{T}_{B^3_4}$	2⋧ ₃ ⟨͡⊉, ৢ͡᠐ 「 T _B ₂ S ͡ᢃ
	S	T₀	2 1 P



- 7 IT'S NAE BOTHER J32 · 2/4L Derek Haynes: A Second Book of Graded Scottish Country Dances · Crib: Eric Ferguson's SCD Cribs · Diagram: Keith Rose's Diagrams
 - 1– 1c+2c set, 1W+2W cross, passing P Rsh ; 1W (leading) + 2W chase clw to exchanged places
 - 9– 1c+2c RHA ; LHA
 - 17– 1c+2c set, 1M+2M cross, passing W opposite Rsh ; 2M (leading) +1M chase clw to (2,1)
 - 25– 2c+1c R&L

8 CORNER AFTER CORNER AFTER CORNER R32 · 3/4L

IT'S NAE BOTHER 8x32 J 21 12 ➁ጎ \$ Î 2-1 (2 1 2 T Ò I) Ø S 1-2 RL \mathbf{D} ් 2, RA LA S Derek Haynes, Carnforth 4, RSCDS Graded Book 2.13 2C/4C longwise set.

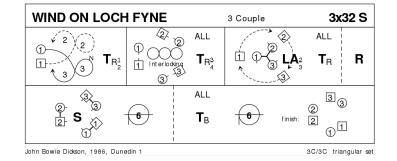
John Drewry: The Stoneywood Collection · Crib: MiniCribs

- 1-8 1s cross RH, cast 1 place & turn RH 1.1/2 times to face 3rd corners
- **9-16** 1s dance Pass+Turn with 3rd corners & pass RSh to face 4th corners, dance Pass+Turn with 4th corners & pass RSh to face 1st corners
- **17-24** 1s dance Pass+Turn with 1st corners, pass RSh & dance Pass+Turn with 2nd corners & end 2nd place opposite sides
- 25-32 1s dance reels of 3 on sides (LSh to 1st corner to start) & cross RH to 2nd place own sides

9 THE WIND ON LOCH FYNE S32 · 3T

John Bowie Dickson: Dunedin Dances Book 1 · Crib: Eric Ferguson's SCD Cribs · Diagram: Keith Rose's Diagrams

- 1- 1c cross down, 1W / 1M Figs8 round 2c / 3c (pass between, meet & touch NH, out between same couple, cast up, turn RH ½ to place.
- 9- All C face P for Rsh interlocking Reels4 (acknowledge P on [12], on [16] turn ³/₄ RH into:
- **17–** Men LHA 2/3 cclw **while**{2} women dance clw one place | all C turn RH ; repeat to new places (2,3,1).

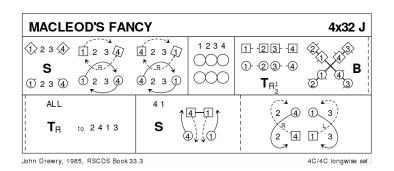


25– All C set NHJ | ½ circle6 left ; all C turn BH | ½ circle6 left (2,3,1)

10 MACLEOD'S FANCY J32 · 4/4L

John Drewry: RSCDS XXXIII 3 · Crib: Eric Ferguson's SCD Cribs · Diagram: Keith Rose's Diagrams

- 1- 1c+4c set facing diagonally | 1W+4M cast R round own sideline and meet with ³/₄ RH turn in the middle, to places while{6} 1M+4W make that turn and cast R round own sideline to places
- **9** All dance Reels4 on the sides to finish (1,2,3,4) facing up/dn
- 17- Middles (2c+3c) turn ends RH ½ way to form a St Andrew's Cross (1c+4c retain RH and give LHA in the middle) |



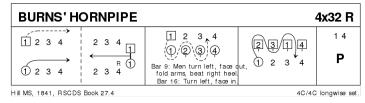
all set ; continue turns once round RH, at the end 1c+4c pass Rsh on own side to end (2,4,1,3) (1M+4W with polite turn)

25– (Middle couples solo:) 4c+1c set, Women cross NHJ and face ends **while{2}** Men cross over outside them and turn inwards to join P ; 4c(1c) lead up RH (lead down LH) between 2c(3c), cross and cast to 2pl(3pl) (2,4,1,3)

11 BURNS' HORNPIPE R32 · 4/4L

RSCDS XXVII 4 · Crib: Eric Ferguson's SCD Cribs · Diagram: Keith Rose's Diagrams

- 1- 1W casts off behind all W while{4} 1M dances down the middle ; 1c lead up to places
- 9- On [9] all M swivel L to face out with arms folded as in hornpipe, on [16] they swivel L to face in **while**{8} 1W



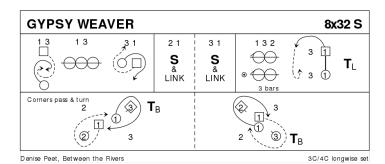
dances Lsh round her P, behind (=inside) 2M, Lsh round 3M and cross to 3W's pl. (2W+3W up), M swivel L to face in

- **17–** 1M repeats [9-16] round the W (who face in) to 3M's pl., (2M+3M up) (2,3,1,4)
- **25–** 1c+4c Poussette (2,3,4,1)

12 GYPSY WEAVER S32 · 3/4L

Denise Peet: Between the Rivers · Crib: Eric Ferguson's SCD Cribs · Diagram: Keith Rose's Diagrams

- 1- 1c+3c dance Rsh ³/₄ round P to face P on the midline | ¹/₂Reel4 | dance Rsh ³/₄ round P to own sides (3,2,1)
- **9** 2c+1c S&Link ; 3c+1c S&Link (1W & 3M face out) (1,3,2)
- 17-19 ¹/₂Reels3{3} on the sides (1c Rsh to 3c), 1W finishes facing out (2,3,1)
- **20-24** 1W, 1M following, casts up behind 3W and across in 2pl (3c down) {3} | 1c turns LH to face 1cnrs



25- »Corners Pass and Turn «: (1c dance Rsh around 1cnr while{} 1cnrs turn BH and return to place as 1c pass Rsh to face 2cnr; repeat with 2cnrs, 1c passing Rsh to 2,1,3)

After the second repetition, 4c dance up slightly as they begin, while{} 1c step down.

13 THE SUMMER ASSEMBLY R88 · 4S

Roy Goldring: RSCDS XXXV 8 · Crib: Eric Ferguson's SCD Cribs · Diagram: Keith Rose's Diagrams

- 1– All C RH turn ; all M stand as all W pass P Rsh to one place clw | All set to 'new P'
- 9-Repeat bars 1-8, with 'new partners' (Women end halfway round the set)
- Repeat bars 1-16, but turn LH, the W 17stand, and the M dance cclw (all C end halfway round the set)
- 33-1c+3c RHA; both C, M leading, chase clw. round the set to original places
- 41-2c+4c repeat [33-40] (1,2,3,4)
- 49– All W Fig8 round P and cnr, starting Lsh
- 57-Men repeat [49-56], starting Rsh
- 65-1c+3c change places, 1c passing under 3c arch | set to P; repeat back to places, 1c making arch
- 73-2c+4c repeat bars 65-72 with 4c making the first arch
- All Circle8 and back 81–

14 THE PAISLEY WEAVERS S32 · 3/3L

Derek Haynes: Third Book of Graded Scottish Country Dances · Crib: Eric Ferguson's SCD Cribs · Diagram: Keith Rose's Diagrams

1

2c start on opposite side (1,2x,3)

- 1c cross down RH | cast down behind 1-3c; cross up RH | cast up behind 2c (1, 2x, 3)
- All G-Ch, 1c cross to start, at end 9– 1M+2M face out for
- 1c+2c L-Chain 17-

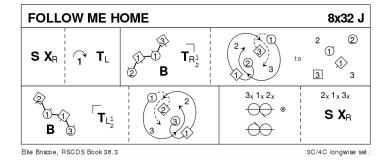
25-

25– 1c+2c ½ R&L ; 1c+3c ½ R&L (2,3x,1)

15 FOLLOW ME HOME J32 · 3/4L

Ellie Briscoe: RSCDS XXXVIII 3 · Crib: Eric Ferguson's SCD Cribs · Diagram: Keith Rose's Diagrams

- 1c set | cross RH ; cast off (2c up) | 1turn ¾ LH
- 9– BiL with 1cnrs, 1/2 turn 1cnrs RH; 1c followed by 1cnrs chase clw round 4cnry to leave 1cnrs in exchanged places, and join LH to 2cnr, RH to P
- BiL with 2cnrs ; 1/2 turn 2cnrs LH ; 1c 17followed by 2cnrs chase cclw, 1c crossing Lsh to 2plx facing out (3x, 1x, 2x)



1 2-3 Derek Haynes, Carnforth Collection 6, RSCDS Graded Book 3.5

CHAIN

1

3

THE PAISLEY WEAVERS 3 Cpl set. 2C start on opp side

2-3

1 2_x

L+

to 3C/3C longwise set

3x32 S

1_x 3

RL

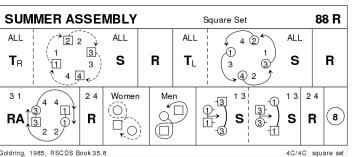
2 3x 1

1 2_x

RL

Goldring, 1985, RSCDS Book 35.8

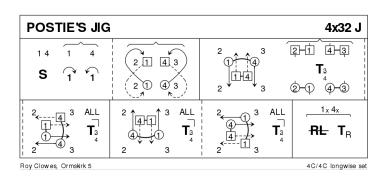
 $\frac{1}{2}$ Lsh Reels3 on the sidelines, All set and cross (2,1,3)



16 POSTIE'S JIG J32 · 4/4L

Roy Clowes: A Guide to Scottish Country Dancing · Crib: Eric Ferguson's SCD Cribs · Diagram: Keith Rose's Diagrams

- 1c+4c set, cast to middle positions (2c+3c step to end); 1c&4c ½ Fig8 round end C (2,1x,4x,3)
- 9- 1M+4M and 1W+4W cross NHJ, (W under men's arch), turn cnr ³/₄ with 'free' hand ; 1c facing 4c change places NHJ (arch going up), turn cnr as before
- **17–** Repeat (Men's arch ; arch going up)
- 25– 1c+4c ½ R&L ; turn P RH



Note that both times the couple moving UP makes the arch.

17 MAIRI'S WEDDING R40 · 3/4L

James B Cosh: Twenty Two SCD · Crib: Eric Ferguson's SCD Cribs · Diagram: Keith Rose's Diagrams

- 1- 1c turn RH | cast (2c up) ; turn LH to face 1cnrs
- 9- 1c ½Reel4 with 1cnrs (pass P Lsh) ; Repeat with 2cnrs
- **17–** Repeat with 3cnrs (1cnr person) ; Repeat with 4cnrs (2cnr person)
- 25- 1W+2c & 1M+3c Reels3 across, Lsh to 1cnr
- **33–** 2c+1c+3c circle6 and back

Note: Cosh explicitly tells 1c to pass Lsh in [9-24]; however the Rsh pass is quite common, and nicknamed »Mairi's Divorce«.

MAIRI'S WEDDING 8x40 R					8x40 R
	$\mathbf{T}_{L1^{1}_{4}}$	P S X	R	$\overset{\circ}{\approx}$	2 1 3 6
James Cosh, 1959, 22 SCD & 1 other 3C/4C longwise set					